

CHALLENGE

Please log in to continue

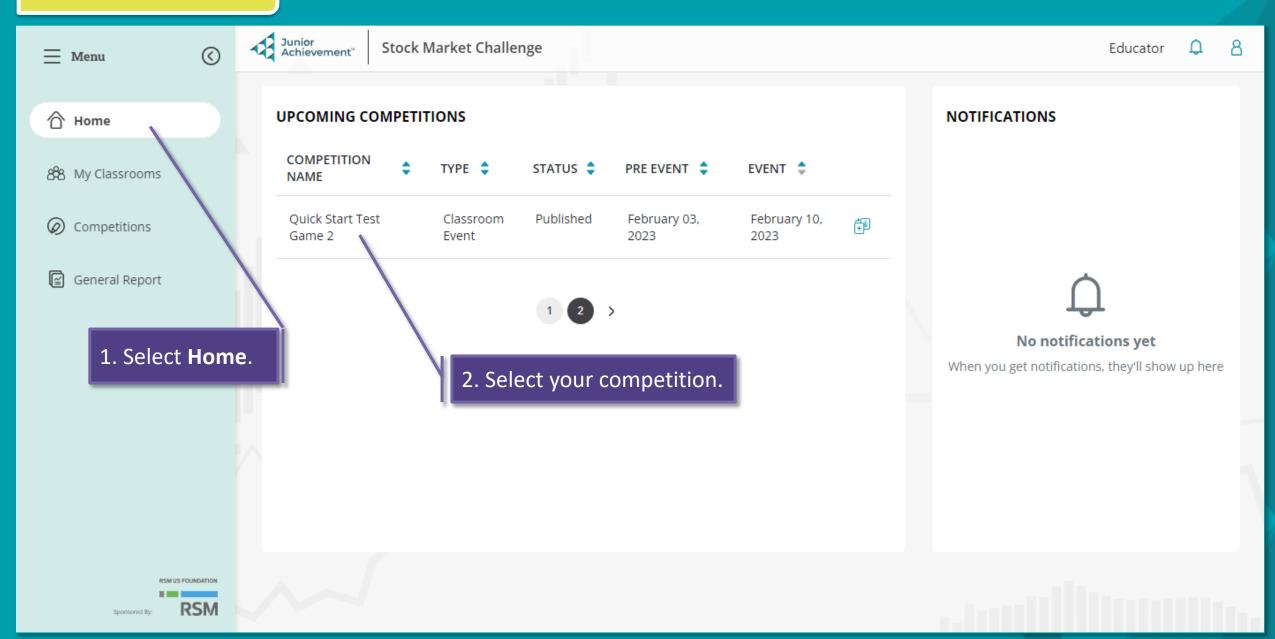
Log In



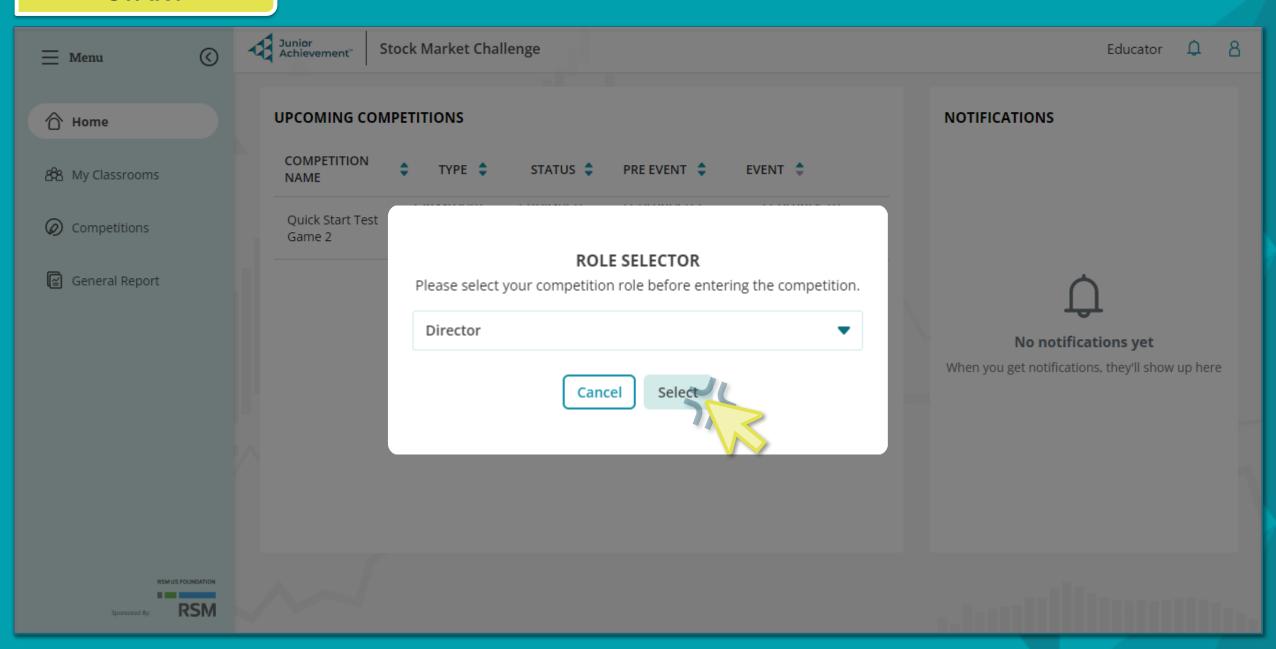
Educator Quick-Start: Run a Classroom Practice Competition Log in at https://smc.ja.org



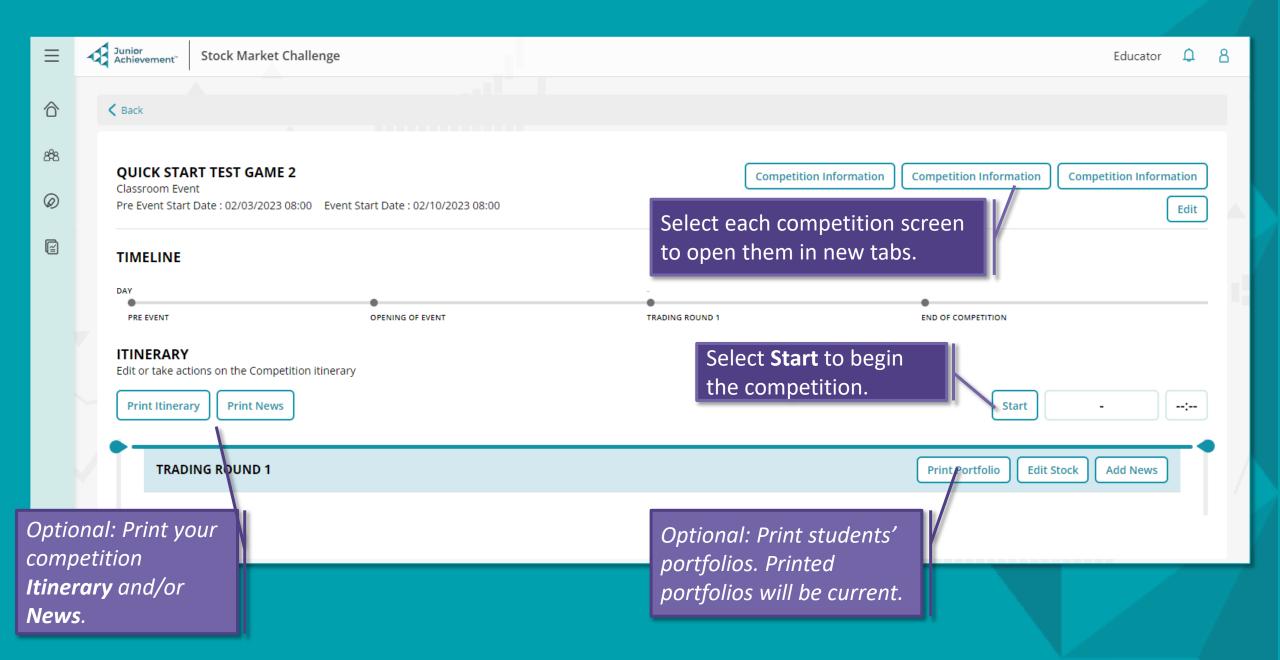
START

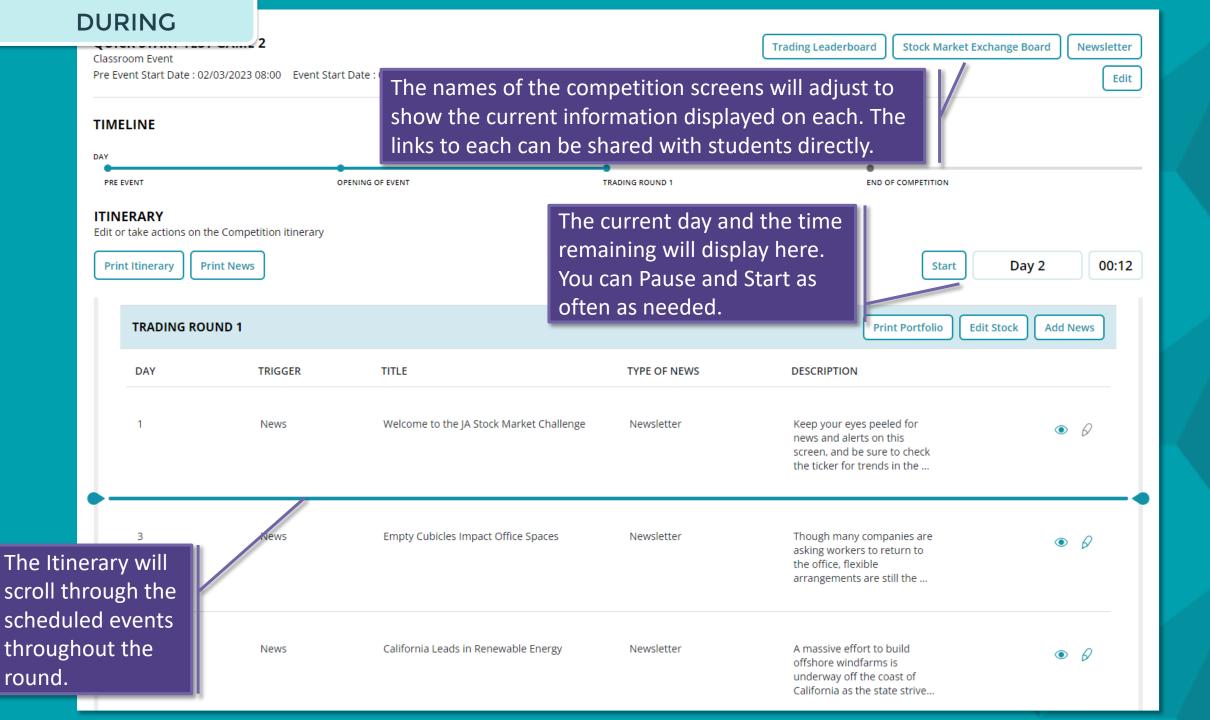


START



DURING





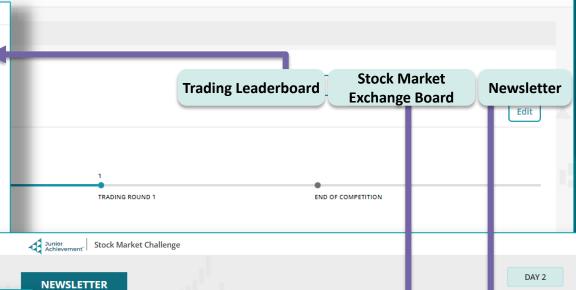
Stock Market Challenge

Junior Achievement Stock Market Challenge

TRADING LEADERBOARD

DAY 1

RANK	LAST RANK	TEAM NUMBER	TEAM	CASH	STOCK VALUE	NET WORTH	ROI
1	1	001	Group 1	\$ 50 000.00	\$ 0.00	\$ 50 000.00	0.00 %
2	2	002	Group 2	\$ 50 000.00	\$ 0.00	\$ 50 000.00	0.00 %
3	3	003	Group 3	\$ 50 000.00	\$ 0.00	\$ 50 000.00	0.00 %
4	4	004	Group 4	\$ 50 000.00	\$ 0.00	\$ 50 000.00	0.00 %



Educator



CS \$ 85.17 A +\$ 0.13

			STOCK MARK	ET EXCHANG	E BOARD			DAY 2
SYMBOL	COMPANY NAME	PRICE	DAY CHANGE	CHANGE %	LAST 5	LAST 5%	LOW	HIGH
CS	Cornell-Softhands	\$ 85.17					\$ 85.04	\$ 85.17
FGCG	Frontier Copper & Gold Corporation	\$ 1.15	+\$ 0.00	+\$ 0.00	+\$ 0.00	+ 0.01 %	\$ 1.15	\$ 1.15
FLEX	Flex Work	\$ 6.07					\$ 6.05	\$ 6.07
GRI	Gold Rush, Inc.	\$ 1.53	+\$ 0.00	+\$ 0.00	+\$ 0.00	+ 0.04 %	\$ 1.53	\$ 1.53
HAP	Happy Home DIY	\$ 220.06					\$ 219.38	\$ 220.06
HPA	HallPass	\$ 311.61	▼ -\$ 0.39	▼ -\$ 0.39	▼ -\$ 0.39	▼ - 0.13 %	\$ 311.61	\$ 312.00
JDV	Joy Division	\$ 147.04					\$ 146.88	\$ 147.04
JW	Jasper-Wells	\$ 66.94	+\$ 0.00	+\$ 0.00	+\$ 0.00	+ 0.01 %	\$ 66.94	\$ 66.94

FLEX \$ 6.07 __ +\$ 0.02

RSM

DAY 2

HAP \$ 220.06 📤 +\$ 0.68

Welcome to the JA Stock Market Challenge

Keep your eyes peeled for news and alerts on this screen, and be sure to check the ticker for trends in the Maket

DURING

Stock Market Challenge

Junior Achievement Stock Market Challenge

TRADING LEADERBOARD

DAY 14

RANK	LAST RANK	TEAM NUMBER	TEAM	CASH	STOCK VALUE	NET WORTH	ROI
1	1	001	Group 1	\$ 50 000.00	\$ 0.00	\$ 50 000.00	0.00 %
2	2	002	Group 2	\$ 50 000.00	\$ 0.00	\$ 50 000.00	0.00 %
3	3	003	Group 3	\$ 50 000.00	\$ 0.00	\$ 50 000.00	0.00 %
4	4	004	Group 4	\$ 50 000.00	\$ 0.00	\$ 50 000.00	0.00 %

Current day displayed on all competition screens

Trading Leaverboard Stock Market Exchange Board

Edit

Newsletter

Educator 🚨

TRADING ROUND 1

END OF COMPETITIO



RSM

NEWSLETTER

DAY 14

Welcome to the JA Stock Market Challenge

Keep your eyes peeled for news and alerts on this screen, and be sure to check the ticker for trends in the Market

Stock Market Challenge

STOCK MARKET EXCHANGE BOARD

DAY 14

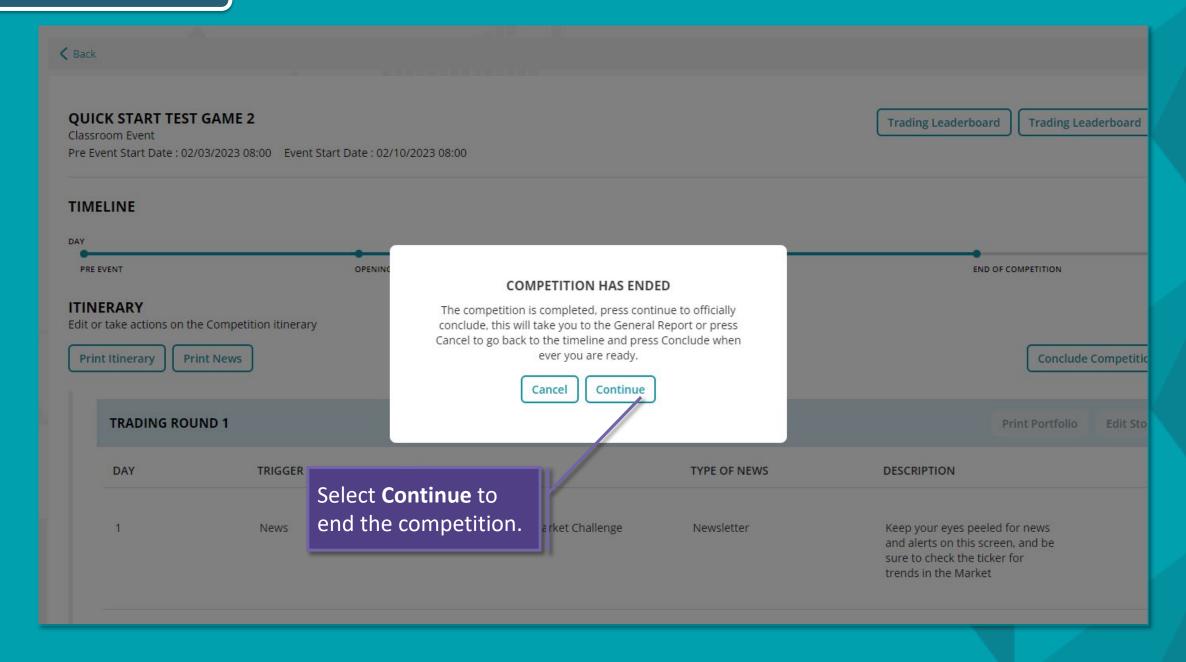
SYMBOL	COMPANY NAME	PRICE	DAY CHANGE	CHANGE %	LAST 5	LAST 5%	LOW	HIGH
CS	Cornell-Softhands	\$ 85.17					\$ 85.04	\$ 85.17
FGCG	Frontier Copper & Gold Corporation	\$ 1.15	+\$ 0.00	+\$ 0.00	+\$ 0.00	+ 0.01 %	\$ 1.15	\$ 1.15
FLEX	Flex Work	\$ 6.07					\$ 6.05	\$ 6.07
GRI	Gold Rush, Inc.	\$ 1.53	+\$ 0.00	+\$ 0.00	+\$ 0.00	+ 0.04 %	\$ 1.53	\$ 1.53
HAP	Happy Home DIY	\$ 220.06					\$ 219.38	\$ 220.06
HPA	HallPass	\$ 311.61	▼ -\$ 0.39	▼ -\$ 0.39	▼ -\$ 0.39	▼ - 0.13 %	\$ 311.61	\$ 312.00
JDV	Joy Division	\$ 147.04					\$ 146.88	\$ 147.04
JW	Jasper-Wells	\$ 66.94	+\$ 0.00	+\$ 0.00	+\$ 0.00	+ 0.01 %	\$ 66.94	\$ 66.94

CS \$ 85.17 A +\$ 0.13 FGCG \$ 1.15 A +\$ 0.00 FLEX \$ 6.07 \triangle +\$ 0.02

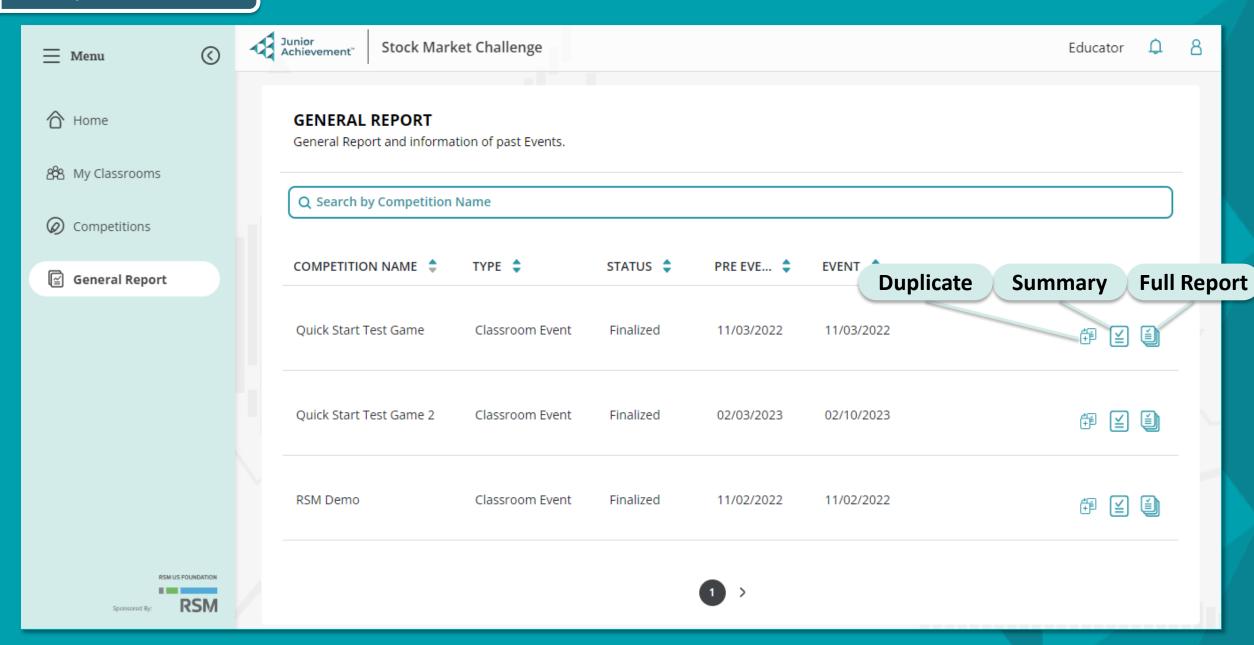
GRI \$ 1.53 A +\$ 0.00

HAP \$ 220.06 \triangle +\$ 0.68

END/REPORTING



END/REPORTING



SUMMARY REPORT

QUICK START TEST GAME 2

Classroom Event

TRADING ROUNDS KNOWLEDGE CHALLENGES

1st

Group 3

Team Number 003

School ANAHUAC MIDDLE SCHOOL

Final Score \$ 50 386.76

SELECT ROUND

Trading Round 1

TRADES

Buy Transactions 7 Sell Transactions 0 Total # of trades 7

PORTFOLIO

Beginning Cash On Hand \$ 50 000.00 Portfolio Appreciation 0.7735%

The **Summary Report** contains a high-

transactions, portfolio value at the half

and end points of the competition, and

level overview of each team's

performance including overall

portfolio appreciation.

Print a formatted

spreadsheet.

report or download a

PORTFOLIO VALUE

Beginning \$ 50 000.00 Half Way \$ 50 211.29 End Point \$ 50 386.76

2nd

Group 1

Team Number 001

School ANAHUAC MIDDLE SCHOOL

Final Score \$ 50 000.00

SELECT ROUND

TRADES

Buv Transactions 0 Sell Transactions 0

Total # of trades 0

SELECT ROUND

Trading I

TRADES

Buy Transactions 0

Sell Transactions 0 Total # of trades 0

Trading Round 1

Portfolio Appreciation 0%

VALUE \$ 50 000.00

Half Way \$ 50 000.00 End Point \$ 50 000.00

VALUE 50 000.00 Download XLSX

Print

000.00

00.000

Group 2

3rd

Team Number 002

School ANAHUAC MIDDLE SCHOOL

Final Score \$ 50 000.00

END/REPORTING

FULL REPORT

Print a formatted report or **download** a spreadsheet.

Print

Download XLSX

QUICK START TEST GAME 2

Classroom Event

08:00

TRADING ROUNDS

KNOWLEDGE CHALLENGES

TRADING ROUND GENERAL DATA

PARTICIPANTS
Total Classes 0
Total Students 11

STOCKS
Most Popular Stock Gold Rush, Inc.
Least Popular Stock Frontier Copper & Gold

Corporation

INDUSTRIES

Most Popular Mining

Least Popular Commercial real estate

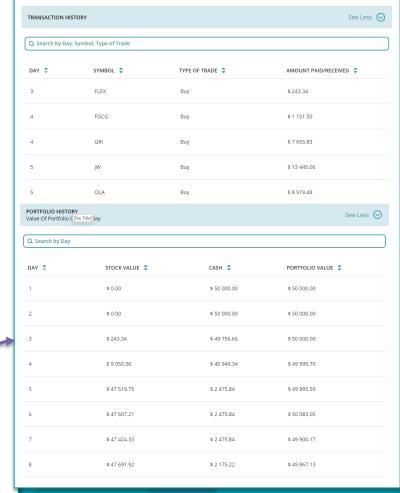
COMPETITION DATA

Q Search by Team Name, School, JA Area, Teacher TEAM NAME 🜲 SCHOOL \$ RANK = TEACHER \$ NUMBER SCORE STUDENT 003 \$ 50 386.76 Group 3 ANAHUA.. Birming. Meg Cha... See more The **Full Report** contains all 001 \$ 50 000.00 See more data pertaining to each Cha... team's performance 002 \$ 50 000.00 Cha... See more throughout the competition.

1ST Group 3 Team Number 003 School ANAHUAC MIDDLE SCHOOL Final Score 3 50 386 76

TRADES
Buy Transactions 7
Sell Transactions 0
Total # of trades 7

PORTFOLIO
Beginning Cash On Hand \$ 50 000.00
Value Beginning \$ 50 000.00
Half Way \$ 50 211.29
End Point \$ 50 386.76
Portfolio Appreciation 0.7735%



Select **See More** to view a team's complete Transaction history and Portfolio History